
NORWOOD PARK

CREMATORIUM AND MEMORIAL GARDENS





WELCOME TO NORWOOD PARK

SINCE 1968, NORWOOD PARK
HAS PROVIDED A BEAUTIFUL AND
TRANQUIL SETTING FOR MEMORIALS
AND CEREMONIES IN THE A.C.T.
THE LANDSCAPED GROUNDS SIT
ELEVATED ABOVE CANBERRA AND
ARE ONE OF AUSTRALIA'S MOST
ESTABLISHED MEMORIAL PARKS.

OUR SERVICES

Norwood Park is a fully-serviced crematorium and memorial park. The park offers a large range of services, from ceremonies through to cremation, and many memorial design and location options.

WHY A MEMORIAL?

Memorials provide a place to visit and focus on the life of a loved one. They are a place to visit during grief, on anniversaries and important days in the life of the person who has passed away. Designing a memorial can help to complete the natural process of grieving for many people. A memorial is an important way to express love and respect for a person and to reflect on their life in a lasting and thoughtful way.

CONTACT US

To arrange an appointment, enquire about services or arrange a guided tour of the gardens, phone 02 6241 3177 or email us at info@norwoodpark.com.au






WESTSIDE GARDEN

SPECTACULAR AVENUE OF COLOURFUL TREES AND SHRUBS

Memorials available:

LARGE ROCK Set in private 'garden rooms' with space for up to four memorial positions







BRINDABELLA WAY

AN AVENUE OF EVERGREEN AND DECIDUOUS TREES

Memorials available:

LARGE GARDEN ROCK Space for up to four memorial positions



BLUE WREN WAY

PRETTY BLOSSOM TREES IN SPRING WITH EASY ACCESS PATH

Memorials available:

SANDSTONE ROCK Space for up to four memorial positions **GARDEN ROCK** Space for one or two memorial positions



CIRCULAR GARDEN
DESIGN IN A SUNNY AND
CENTRAL LOCATION

Memorials available:

GARDEN ROCK Space for up to two memorial positions

SOUTHERN WALL

UNIQUE WALL DESIGN WITH PRIVATE COURTYARD AND LOCATION

Memorials available:

WALL SPACE Single memorial within the wall with mounted plaque





WATER VIEW

A SPACIOUS MEMORIAL GARDEN OFFERING A WATER VIEW

Memorials available:

LARGE GARDEN ROCK Space for up to four memorial positions



REVEREND TYRELL SQUARE

A CONTEMPORARY GARDEN DESIGN WITH SPECTACULAR VIEWS OVER THE CAPITAL

Memorials available:

LARGE PLINTH

Space for up to four memorial positions **GARDEN ROCK**

Space for up to two memorial positions **GARDEN EDGE** Single memorial with plaque mounted on garden edge





SIR JOSEPH BANKS WALK

SECLUDED NATIVE GARDEN

STREWING AREA

Peaceful area set aside for scattering of ashes

TREE OF MEMORIES

MEMORIAL TREE SITUATED IN SIR JOSEPH BANKS WALK

Memorials available:

TREE OF MEMORIES

Individually labelled leaves mounted on a wall


SERENITY WAY

MEMORIAL WALL WITH A PANORAMIC LAWN VIEW

Memorials available:

WALL SPACE

Single and companion niche with mounted plaques



YAPUNYAH CREEK

A TRANQUIL CREEK FEATURING A PICTURESQUE GARDEN DESIGN

Memorials available:

GARDEN ROCK Set in the garden with space for up to two memorial positions GARDEN EDGE Single memorial with plaque mounted on the garden edge



FAMILY ESTATES

PRESTIGIOUS FAMILY ESTATES
ARE SITUATED IN A CHOICE
OF PREMIUM LOCATIONS
WITH GENEROUS SPACE

Memorials available:

MEMORIALS AVAILABLE Family estates are individual garden beds with space for two or more memorial positions. They consist of edging, garden rock/s, family nameplate and an allowance for plants



MAJOR MITCHELL ROSE GARDENS

FOR LOVERS OF FRAGRANT AND COLOURFUL ROSES

Memorials available:

GARDEN EDGE Single memorial with plaque mounted on garden edge





LOWER DRY WATER COURSE

GARDEN BED OF EXOTIC AND NATIVE PLANTS

Memorials available:

GARDEN EDGE Single memorial with plaque mounted on the garden edge **GARDEN ROCK** Single or companion memorial set within the garden

HEADLAND MEMORIAL WALK

SITUATED AT THE TOP OF HILL WITH A VIEW OF NORWOOD PARK AND DISTANT MOUNTAINS

Memorials available:

LARGE PLINTH Space for up to four memorial positions SMALL PLINTH Space for up to two memorial positions

JOHN FLYNN GARDENS

RAISED GARDEN BEDS FULL OF EXOTIC AND NATIVE SPECIES

Memorials available:

GARDEN EDGE
Single memorial position
GARDEN ROCK

Space for up to two memorial positions



ROB ALLISON MEMORIAL DRIVE

WIDE ACCESS PATH LINED WITH MAPLE TREES

Memorials available:

GARDEN ROCK Space for up to four memorial positions

TALL TREES MEMORIAL GARDEN

GARDEN WITH MATURE EUCALYPT TREES AND NATIVE PLANTS SET IN LAWN

Memorials available:

SMALL GARDEN ROCK

Single memorial position

LARGE GARDEN ROCK

Space for up to four memorial positions

WATERFALL MEMORIAL GARDEN

AN EXCLUSIVE GARDEN WITH A WATERFALL FEATURE

Memorials available:

PLINTH SPACE

Space for up to four memorial positions





TERRACE OF ROSES TERRACE OF FAITH

FRAGRANT ROSE GARDEN SURROUNDED BY A LARGE MEMORIAL WALL

Memorials available:

GARDEN EDGE Single memorial with plaque mounted on the garden edge **WALL SPACE**

Single niche with mounted plaque



A GARDEN PATH WITH A
DISPLAY OF MAPLE TREES WITH
VARIOUS MEMORIAL OPTIONS

Memorials available:

PLINTH Space for up to four memorials BEDROCK Space for up to two memorials, including plaque, vase and optional photo GARDEN ROCK Space for up to two memorial positions.

ROSELLA MEMORIAL WALK


A GARDEN PATH LINED WITH BOX HEDGES SET IN A LAWN AREA

Memorials available:

BLACK GRANITE DESK

Single and Companion memorial positions





SISTER ELIZABETH KENNY

EX-SERVICE REMEMBRANCE WALL

MEMORIAL WALL FOR THOSE WHO HAVE SERVED

Memorials available:

WALL SPACE Single niche with mounted plaque, optional bud vase.

*Documentary evidence of Service must be provided

SISTERS ELIZABETH KENNY AND MARY DE LACY WALLS

WALL MEMORIALS SITUATED NEAR OFFICE

Memorials available:

WALL SPACE Single niche with mounted plaque, optional bud vase

CHILDREN'S COURT

GARDEN AREA SPECIALLY DESIGNED FOR THE MEMORIALS OF CHILDREN

Memorials available:

WALL SPACE Single memorial with mounted plaque **GARDEN ROCK** Memorial set within





MEMORIAL DESIGN ENHANCEMENTS

THE NORWOOD PARK TEAM WELCOME YOUR CREATIVE IDEAS TO ACHIEVE YOUR PERFECT MEMORIAL. WE OFFER EXPERT ADVICE AND A WIDE RANGE OF PRODUCTS







PLAQUE DESIGNS

There are many plaque designs available to create a personal message. Bronze or ceramic plaques are used for our memorial at Norwood Park. They can also be created for use at a private location for your loved one.







URNS

We have a large display of traditional and contemporary urns in our display room. We also sell jewellery urns which may be a suitable option. Ask our staff to view the relevant brochures for these products.



MEMORIAL HEARTH

Add a hearth as a finishing touch to your memorial, perfect for vases and flowers



PAVING AND PLANTS

The experienced team are always happy to discuss your landscaping ideas



HEADSTONES

Granite headstones are available with your choice of engraving.

FREQUENTLY ASKED QUESTIONS

What happens to handles and other fittings on the coffin?

Due to EPA considerations, the handles and fittings are removed and discarded.

Can I get the handles and fixings back?

Yes. You should inform your funeral director, who should make your wishes clear before the day of the cremation.

What about precious and other metals?

The temperature which a modern cremator operates is between 800 and 1000C. Metals are destroyed, so that they are not recognisable and have no salvage value. Any metallic material resulting from a cremation is disposed of in accordance with the cremation act.

What do you recommend about leaving items of jewelry on a body?

The best advice is that they should be removed after death. Once the coffin has entered the crematorium grounds the coffin cannot be opened.

Can relatives witness the committal of the coffin into the cremator?

Yes. The ashes can be posted within Australia using Australia Post. There is a fee of \$150. Ashes cannot be posted overseas.

How can I be assured that I receive the correct ashes?

There is strict protocol in place throughout the cremation process. Each cremation chamber will only accept one coffin and the remains must be withdrawn before the cremator is used again. All remains are kept separate at all times.

What happens to the ashes after cremation?

Ashes are placed in an industry standard plastic urn, labelled, and kept in a secure area until we receive instructions from the applicant of the cremation.

Is it possible to divide the ashes?

Yes. In fact, many families request for ashes to be divided, so they have more options in regards to memorialisation. Please notify your Funeral Director or the Norwood Park Office of your wishes.

When can the ashes be collected?

You can collect the ashes 48 hours after cremation, Monday to Friday between 9:00am and 2:00pm. Norwood Park office need 24 hours notice of collection.

How long are the ashes held at the crematorium?

Norwood Park holds ashes for 12 months, any longer and a holding fee applies.

Do I need to purchase an urn?

As explained, the ashes are placed in an industry standard plastic urn:

Regular: 25cm x 11cm x 15cm Small: 17.5cm x 7.5cm x 10.5cm (suitable for wall interments) However, should you wish to purchase a more ornate urn or one with different dimensions, Norwood Park has a variety of urns for sale. There is a selection on display and many more can be ordered.

Can the ashes be posted to me?

Yes, the ashes can be posted to a location within Australia using Australia Post. There is a fee of \$150.00. Ashes cannot be posted overseas.

Can I scatter ashes in your grounds?

Yes. You will need to complete a form and pay \$125. Ashes will be scattered in the Sir Joseph Banks garden.

Do I need to use a Funeral Director?

The best advise would be yes. Due to the finality of cremation, specific documentation is required under the Cremation Act 2003. Funeral Directors arrange this documentation; provide coffins, transportation of the deceased, arrangement of service, etc.

Which Funeral Director should I use?

Please see our website for information on Funeral Directors.

Where can the funeral service be held?

The service may take place in one's own church with a short committal service in the crematorium chapel or the whole service may be conducted elsewhere with the deceased coming to the crematorium after this service for a direct committal. You may arrange for your own minister or celebrant to conduct the

service at the crematorium. The form of this service should be arranged with the minister and funeral director.

Must there by any religious ceremony with cremation?

No. A civil ceremony may be conducted or none at all. On occasions a memorial service is conducted after the cremation has taken place.

What happens at the crematorium on the day of the funeral?

The coffin is usually brought into the chapel and placed on the catafalque prior to the guests entering and taking their seats. At the appropriate time during the service the coffin will be removed from view, by being lowered. At the end of the service the mourners leave the chapel and may inspect the floral arrangements before leaving.

Can I play any media during the service?

Yes. Please visit our media page on our website for more information.

Do you offer any catering or after service functions?

By booking a service in the Norwood Park Chapel, you are entitled to use Norwood Park's catering room. The catering room caters from a minimum of 30 people to a maximum of 100. There are several catering packages available. Please note the Chapel times are linked to the catering room times. For more information on this, or how to book catering, please contact your Funeral Director. Unfortunately, no outside caterers are allowed at this time.

What types of memorials are available?

Norwood Park combines a variety of different theme areas for memorial locations that provide both peace and tranquility. Please refer to the memorial pages for more information.

Can I purchase a memorial before it is needed?

Yes. Cremation and memorial reservations can be pre-purchased. Plaques are purchased at the time of need.



NORWOOD PARK MAP



1	Norwood Park Office	18	Gum Tree Circle	50	Rosella Memorial Walk
2	Chapel	19	Grevillea Circle	32	Serenity Way
3	Catering Room	48	Headland Memorial Walk	33	Shady Parkways
4	Adam Lindsay Gordon Family Estates	20	Henry Lawson Lawn	34	Sir Joseph Banks Walk
5	Azalea Garden	21	Jeanette Aeneas Gunn Lawn	35	Sister Elizabeth Kenny Walls
6	Blue Wren Way	22	John Flynn Gardens	36	Sister Mary De Lacy Wall
7	Boulder Area	49	Lower Dry Watercourse	37	Southern Wall
8	Brindabella Way	23	Major Thomas Mitchell Rose Gardens	47	Tall Trees
9	Caroline Chisholm Garden	24	Melaleuca Grove	38	Terrace of Faith and Roses
46	Casuarina Park	25	Peace Rose Garden	40	Tree of Memories
10	Camelia Garden	26	Pioneer Walk	13	Upper Dry Watercourse
11	Childrens' Courts	27	Poplar Memorials	41	Veronica Garden
12	Circular Memorial	28	Radial Memorial	51	Waterfall Memorial Garden
14	Explorers' Garden	29	Reflection Pool	42	Waterview
15	Ex Service Wall	39	Reverend Tyrrell Square	43	Westside Garden
16	Family Estates	30	Rock Garden	44	Yapunyah Circles
17	Forest Glades	31	Rock Pool	45	Yapunyah Creek



CONTACT US

Phone: +61 2 6241 3177 **Fax:** +61 2 6241 7649

Email: info@norwoodpark.com.au **Website:** www.norwoodpark.com.au

Address: 65 Sandford Street Mitchell ACT 2911

Post: P.O. Box 18 Dickson ACT 2602

